

# Covering the global threat landscape

# VBSPAM EMAIL SECURITY COMPARATIVE REVIEW DECEMBER 2021

Ionuţ Răileanu & Adrian Luca

In this test – which forms part of *Virus Bulletin*'s continuously running security product test suite – nine full email security solutions, one custom configured solution<sup>1</sup>, one open-source solution and one blocklist were assembled on the test bench to measure their performance against various streams of wanted, unwanted and malicious emails. In this round of testing we welcome two new participants to the public VBSpam test: *Check Point* and *Zoho Mail*.

<sup>1</sup> Spamhaus Data Query Service (DQS) + SpamAssassin is a custom

solution built on top of the SpamAssassin open-source anti-spam platform.

Zoho Mail.

With the email threat landscape constantly changing, and with the aim of diversifying the Malware corpus, this test includes emails from *MXMailData*, an Australia-based company. Of all the samples received from *MXMailData*, for the test we selected and sent to the products only those containing attachments that had a high possibility of being malicious

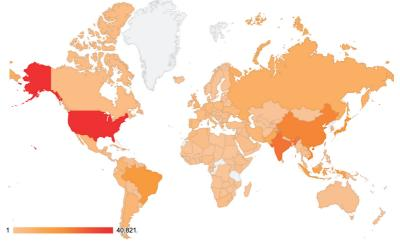
For some additional background to this report, the table and map below show the geographical distribution (based on sender IP address) of the spam emails seen in the test. (Note: these statistics are relevant only to the spam samples we received during the test period.)

### **MALWARE AND PHISHING**

The majority of the samples from these two categories were successfully blocked by the security solutions we tested.

#	Sender's IP country	Percentage of spam
1	United States	12.18%
2	India	7.80%
3	China	6.82%
4	Vietnam	6.50%
5	Brazil	5.29%
6	Japan	5.22%
7	Indonesia	3.91%
8	Pakistan	3.03%
9	Russian Federation	2.71%
10	Colombia	1.84%

Top 10 countries from which spam was sent.



Geographical distribution of spam based on sender IP address.



However, there were some samples that stood out and, at least initially, managed to evade the filters. In the following sections we describe some of them.

#### Bazar Loader<sup>2</sup>

Active during 9 and 10 November, and again briefly on 15 November, this malspam campaign was the most challenging for the solutions participating in the test to block. The format is something we have seen in the past: a short text and a password-protected attachment. The '.doc' file extracted from the attached archive contains a short text written in white that is saved on the computer to an '.hta' file. Through mshta.exe, the '.hta' file runs and connects to the attacker's server (which, in one of the samples, was shoulderelliottd[.]com).

#### **Attachment SHA256:**

7a9b3945f42e8e3ee3272501bfa9ebf842140ca740f0698c56e0d3f90445eb4a

0c00919c17f1fd52d965b933e46d80e2d25ae4d16292 0fda8a9772763e07224b

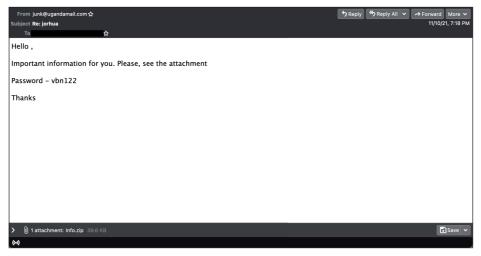
70cfd7872c56ccb75008b2db299179fa3ee3293ca910b5582966f97db759b45b

#### Name:

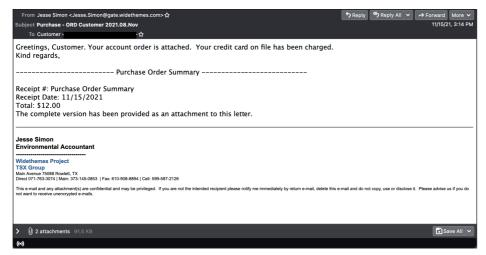
Info.zip
request.zip

#### **Dridex**

This was a large malspam campaign (making up 11% of the Malware corpus) that we observed on 10 November and again on 15 November. Even though the majority of the emails were blocked by the tested solutions, there were a few



Email from Bazar Loader campaign.



Email with attachment linked to Dridex.

<sup>&</sup>lt;sup>2</sup>https://bazaar.abuse.ch/sample/79cf54cb43eb9c510c7ce3271962f8d5befd28628688da4f625b01d9b52d5030/

that managed to bypass their filters. The attached '.xll' files were reported<sup>3</sup> to be linked to Dridex.

## German phishing campaign<sup>4</sup>

This was the largest phishing campaign we saw during the test period. It targeted German speakers and contained a URL leading to a PHP page that redirected to the actual malicious link. The only such redirect that we managed to catch was hxxps://spkfinanzverifikation[.]com/OIYZ6MP95A.

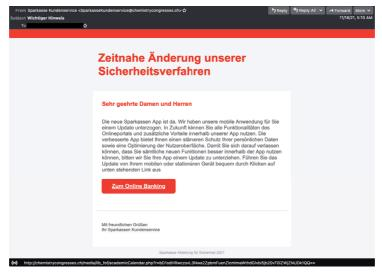
At the time of writing this report, the URLs were inactive.

### **Netflix phishing**

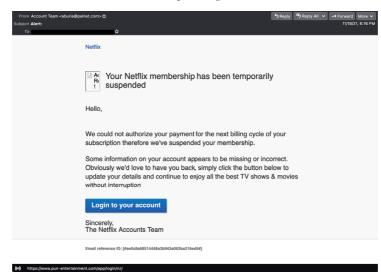
We highlight these phishing emails because they were the ones that evaded most of the security solutions filters. They were spotted on 19 November, being sent from the same IP address (217[.]66[.]226[.]61) and contained the URL  $\label{eq:local_localo$ 

### **RESULTS**

All of the tested solutions managed to block more than 98% of the spam samples, with *Cleanmail* and *Libraesva* 



German phishing email.



Netflix phishing email.

<sup>&</sup>lt;sup>3</sup> https://bazaar.abuse.ch/sample/2ad9563f018dcfe967225314cce0b6d9d 3d6e1b7d8da1828ef9350c6f270d28c/

<sup>&</sup>lt;sup>4</sup>https://www.proofpoint.com/us/blog/threat-insight/high-volume-german-phishing-campaign-aims-steal-banking-credentials

being the only solutions that blocked 100% of the malware samples. *Libraesva* also had the best phishing catch rate.

Of the participating full solutions, five achieved a VBSpam award – Axway, Check Point, Cleanmail, Libraesva and N-able Mail Assure – as did the custom-configured solution Spamhaus Data Query Service (DQS) + SpamAssassin. A further three achieved a VBSpam+ award: Bitdefender, Fortinet and Net at Work.

## **Axway MailGate 5.6**

**SC rate:** 99.88% **FP rate:** 0.06% **Final score:** 99.56

Malware catch rate: 96.65% Phishing catch rate: 99.47%

**Project Honey Pot SC rate: 99.75%** 

Abusix SC rate: 99.91% MXMailData SC rate: 95.99% Newsletters FP rate: 0.9%

**Speed:** 10%: •; 50%: •; 95%: •; 98%: •

Axway has performed well in previous tests and continues to produce spam catch rates that exceed 99.5%. With only 11 samples missed from the phishing corpus, Axway achieved the third highest phishing catch rate in this test. While two false positives stood in the way of a VBSpam+ award, Axway earns a VBSpam award with ease.

# Bitdefender Security for Mail Servers 3.1.7

**SC** rate: 99.97% **FP** rate: 0.00% **Final score**: 99.97

Phishing catch rate: 99.56%

Project Honey Pot SC rate: 99.98%

Abusix SC rate: 99.97%

MXMailData SC rate: 99.67% Newsletters FP rate: 0.0%

Malware catch rate: 99.38%

**Speed:** 10%: •; 50%: •; 95%: •; 98%: •

Bitdefender has participated in every VBSpam test since they began in May 2009 and has performed well in every one of them – and it's the only product that has earned a VBSpam+ award in each of the four VBSpam tests in 2021. With impressive catch rates of more than 99% not only in the spam corpus but also in the malware and phishing samples, combined with a lack of false positives on both ham and newsletters, Bitdefender proves itself once again

to a dependable solution. With the highest final score in this test, *Bitdefender*'s developers earn another VBSpam+ award to add to their collection.

# Check Point - Harmony Email & Office

**SC** rate: 99.25% **FP** rate: 0.21% **Final score**: 98.19

Malware catch rate: 98.40%
Phishing catch rate: 98.74%

**Project Honey Pot SC rate:** 98.66%

Abusix SC rate: 99.30% MXMailData SC rate: 98.66% Newsletters FP rate: 0.9%

**Speed:** 10%: ●; 50%: ●; 95%: ●; 98%: ● One of the new entries in this test, *Check Point* makes a great impression on its debut. With a steady and well

adjusted performance, blocking more than 99% of the spam samples *Check Point* earns a VBSpam award.



SPAM +

virusbtn.com

# Cleanmail Domain Gateway

SC rate: 99.95% FP rate: 0.15% Final score: 99.04

Malware catch rate: 100.00% Phishing catch rate: 99.27% Project Honey Pot SC rate: 99.85%

Abusix SC rate: 99.95% MXMailData SC rate: 100.00% Newsletters FP rate: 5.7%

**Speed:** 10%: ●; 50%: ●; 95%: ●; 98%: ●

Only two of the participating solutions managed to block all the malware samples in this test, *Cleanmail* being one of them. To add to this impressive feat, the product achieved a higher than 99% phishing catch rate. In this test *Cleanmail* earns another VBSpam award, its fourth in 2021.

# earns another VBSpam

Fortinet FortiMail

**SC** rate: 99.90% **FP** rate: 0.00% **Final score:** 99.90

Malware catch rate: 99.12% Phishing catch rate: 95.49% Project Honey Pot SC rate: 99.80%



SPAM

virusbtn.com





Abusix SC rate: 99.91%

MXMailData SC rate: 99.33%

Newsletters FP rate: 0.0%

**Speed:** 10%: ●; 50%: ●; 95%: ●; 98%: ●

Fortinet's FortiMail appliance has long performed well in our tests. Its final scores have exceeded 99.60 in each of this year's tests. On this occasion it was one of only two solutions with no false positives in either the ham or the newsletter corpus, and to add to this impressive performance it achieved a 99.90% spam catch rate. These results earn the product another VBSpam+ award, its third in a row this year.

### Libraesva ESG v.4.7

**SC rate:** 99.88% **FP rate:** 0.03% **Final score:** 99.70

Malware catch rate: 100.00% Phishing catch rate: 99.71% Project Honey Pot SC rate: 99.83%

Abusix SC rate: 99.88%

MXMailData SC rate: 100.00%

Newsletters FP rate: 0.9%

**Speed:** 10%: •; 50%: •; 95%: •; 98%: •

Not only was *Libraesva* one of the two solutions that blocked 100% of the malware samples in this test, but it also achieved the highest phishing catch rate, 99.71%. The Italian solution has had a good year in the VBSpam test, having been awarded a VBSpam+ in two of the four quarterly tests. In this, the last test of the year, *Libraesva* is awarded a VBSpam certification.

#### N-able Mail Assure

**SC** rate: 99.90% **FP** rate: 0.03% **Final score**: 99.72

Malware catch rate: 99.95%

Phishing catch rate: 98.74%

Project Honey Pot SC rate: 99.79%

Abusix SC rate: 99.91% MXMailData SC rate: 99.93% Newsletters FP rate: 0.9%

**Speed:** 10%: •; 50%: •; 95%: •; 98%: •

This is the second time *N-able Mail Assure* has participated in the VBSpam test, having earned a VBSpam+ award on its debut. On this occasion the product's performance on the malware corpus stands out, with only one sample missed. With a spam catch rate of 99.90% and a final score of 99.72,

*N-able Mail Assure* is awarded a VBSpam certification in this test.

## **Net at Work NoSpamProxy**

**SC rate:** 99.79% **FP rate:** 0.00% **Final score:** 99.76

Malware catch rate: 99.90%

Phishing catch rate: 98.06%

Project Honey Pot SC rate: 99.07%

Abusix SC rate: 99.84%

MXMailData SC rate: 99.93%

Newsletters FP rate: 0.9%

**Speed:** 10%: •; 50%: •; 95%: •; 98%: •

*Net at Work*'s developers have reason to be proud of their product's performance in this test, given the excellent spam, phishing and malware catch rates, combined with zero false positives in the ham corpus. The product earns a VBSpam+award on this occasion.

## Rspamd

**SPAM** 

virusbtn.com

**SPAM** 

virusbtn.com

**SC** rate: 98.43% **FP** rate: 0.74% **Final score**: 94.68

Malware catch rate: 80.69% Phishing catch rate: 90.01%

Project Honey Pot SC rate: 92.48%

Abusix SC rate: 99.00% MXMailData SC rate: 80.11% Newsletters FP rate: 2.8%

**Speed:** 10%: ●; 50%: ●; 95%: ●; 98%: ●

Rspamd, a free and open-source solution, joined the VBSpam test in March 2021, and although the product has yet to achieve VBSpam certification, its performance is improving with each test. Worthy of note on this occasion are the 98.43% spam catch rate and the 90.01% phishing catch rate.

# Spamhaus Data Query Service (DQS) + SpamAssassin

**SC** rate: 99.56% **FP** rate: 0.00% **Final score:** 99.45

Malware catch rate: 98.04% Phishing catch rate: 98.25%

**Project Honey Pot SC rate: 99.11%** 





SPAM

virusbtn.com

Abusix SC rate: 99.61% MXMailData SC rate: 98.40% Newsletters FP rate: 3.8%

**Speed:** 10%: •; 50%: •; 95%: •; 98%: •

Spamhaus Data Query Service (DQS) + SpamAssassin is a custom configured solution that integrates the Spamhaus DQS DNSBL service with the free open-source SpamAssassin solution. In this test the product impressed with a 99.56% spam catch rate and no false positives in the ham corpus. It just misses out on a VBSpam+ award due to a small number of newsletter false positives, but it earns VBSpam certification nevertheless.

### **Zoho Mail**

**SC** rate: 99.40% **FP** rate: 0.24% **Final score:** 97.88

Malware catch rate: 98.46% Phishing catch rate: 98.84%

Project Honey Pot SC rate: 98.24%

Abusix SC rate: 99.50% MXMailData SC rate: 98.66% Newsletters FP rate: 11.3%

**Speed:** 10%: •; 50%: •; 95%: •; 98%: •

Zoho Mail is the second new entry in this test. Achieving an impressive 99.40% spam catch rate, and with phishing and malware catch rates higher than 98%, Zoho Mail was on track to earn VBSpam certification. However, a number of misclassified ham and newsletter samples lowered the product's final score to 97.88, just beneath the threshold for certification on this occasion.

### **Abusix Mail Intelligence**

**SC** rate: 99.69% **FP** rate: 0.00% **Final score**: 99.66

Malware catch rate: 87.08% Phishing catch rate: 98.79%

**Project Honey Pot SC rate: 98.35%** 

Abusix SC rate: 99.86% MXMailData SC rate: 85.38% Newsletters FP rate: 0.9%

Abusix Mail Intelligence is a set of blocklists that is tested as a partial solution because it has access only to parts of the emails (IP addresses, domains, URLs), which are queried as

to their DNS zones. With this setup, the very high (99.69%) spam catch rate and the lack of false positives in the ham corpus is very impressive. The reason there is no award for this product is that the criteria for VBSpam certification include ham delivery speed values, which are calculated only for full solutions.

# APPENDIX: SET-UP, METHODOLOGY AND EMAIL CORPORA

The full VBSpam test methodology can be found at https://www.virusbulletin.com/testing/vbspam/vbspammethodology/vbspam-methodology-ver20.

The test ran for 16 days, from 12am on 6 November to 12am on 22 November 2021 (GMT).

The test corpus consisted of 357,210 emails. 353,719 of these were spam, 26,643 of which were provided by *Project Honey Pot*, 325,578 were provided by Abusix with the remaining 1,498 spam emails provided by *MXMailData*. There were 3,385 legitimate emails ('ham') and 106 newsletters, a category that includes various kinds of commercial and non-commercial opt-in mailings.

82 emails in the spam corpus were considered 'unwanted' (see the June 2018 report<sup>5</sup>) and were included with a weight of 0.2; this explains the non-integer numbers in some of the tables.

Moreover, 1,942 emails from the spam corpus were found to contain a malicious attachment while 2,063 contained a link to a phishing or malware site; though we report separate performance metrics on these corpora, it should be noted that these emails were also counted as part of the spam corpus.

Emails were sent to the products in real time and in parallel. Though products received the email from a fixed IP address, all products had been set up to read the original sender's IP address as well as the EHLO/HELO domain sent during the SMTP transaction, either from the email headers or through an optional XCLIENT SMTP command<sup>6</sup>.

For those products running in our lab, we all ran them as virtual machines on a *VMware ESXi* cluster. As different products have different hardware requirements – not to mention those running on their own hardware, or those running in the cloud – there is little point comparing the memory, processing power or hardware the products were provided with; we followed the developers' requirements and note that the amount of email we receive is representative of that received by a small organization.

<sup>&</sup>lt;sup>5</sup> https://www.virusbulletin.com/virusbulletin/2018/06/vbspam-comparative-review

 $<sup>^6\,</sup>http://www.postfix.org/XCLIENT\_README.html$ 

Although we stress that different customers have different needs and priorities, and thus different preferences when it comes to the ideal ratio of false positive to false negatives, we created a one-dimensional 'final score' to compare products. This is defined as the spam catch (SC) rate minus five times the weighted false positive (WFP) rate. The WFP rate is defined as the false positive rate of the ham and newsletter corpora taken together, with emails from the latter corpus having a weight of 0.2:

WFP rate = (#false positives + 0.2 \* min(#newsletter false positives, 0.2 \* #newsletters)) / (#ham <math>+ 0.2 \* #newsletters)

while in the spam catch rate (SC), emails considered 'unwanted' (see above) are included with a weight of 0.2. The final score is then defined as:

**Final score** =  $SC - (5 \times WFP)$ 

In addition, for each product, we measure how long it takes to deliver emails from the ham corpus (excluding false positives) and, after ordering these emails by this time, we colour-code the emails at the 10th, 50th, 95th and 98th percentiles:

- $\bigcirc$  (green) = up to 30 seconds
- (yellow) = 30 seconds to two minutes
- (orange) = two to ten minutes
- (red) = more than ten minutes

Products earn VBSpam certification if the value of the final score is at least 98 and the 'delivery speed colours' at 10 and 50 per cent are green or yellow and that at 95 per cent is green, yellow or orange.

Meanwhile, products that combine a spam catch rate of 99.5% or higher with a lack of false positives, no more than 2.5% false positives among the newsletters and 'delivery speed colours' of green at 10 and 50 per cent and green or yellow at 95 and 98 per cent earn a VBSpam+ award.

Head of Testing: Peter Karsai

Security Test Engineers: Gyula Hachbold, Adrian Luca,
Csaba Mészáros, Ionuţ Răileanu

Operations Manager: Bálint Tanos

Sales Executive: Allison Sketchley

Editorial Assistant: Helen Martin

© 2021 Virus Bulletin Ltd, Manor House - Office 6, Howbery
Business Park, Wallingford OX10 8BA, UK

Tel: +44 20 3920 6348 Email: editorial@virusbulletin.com

Web: https://www.virusbulletin.com/

	True negatives	False positives	FP rate	False negatives	True positives	SC rate	Final score	VBSpam
Axway	3383	2	0.06%	429.4	353224	99.88%	99.56	SPAM Verified
Bitdefender	3385	0	0.00%	95	353558.4	99.97%	99.97	SPAM + Verified
Check Point	3378	7	0.21%	2653.8	350970.6	99.25%	98.19	SPAM Verified
Cleanmail Domain Gateway	3380	5	0.15%	189	353464.4	99.95%	99.04	SPAM Verified
FortiMail	3385	0	0.00%	352.8	353300.6	99.90%	99.90	SPAM + Verified
Libraesva	3384	1	0.03%	440	353213.4	99.88%	99.70	SPAM Verified
N-able Mail Assure	3384	1	0.03%	350	353303.4	99.90%	99.72	SPAM Verified
NoSpamProxy	3385	0	0.00%	756	352897.4	99.79%	99.76	SPAM + Verified
Rspamd	3360	25	0.74%	5540.6	348112.8	98.43%	94.68	
Spamhaus Data Query Service (DQS) + SpamAssassin <sup>‡</sup>	3385	0	0.00%	1541.8	352111.6	99.56%	99.45	SPAM Verified
Zoho Mail	3377	8	0.24%	2109.8	351543.6	99.40%	97.88	
Abusix Mail Intelligence*	3385	0	0.00%	1111.2	352542.2	99.69%	99.66	

<sup>\*</sup>This product is a partial solution and its performance should not be compared with that of other products.

(Please refer to the text for full product names and details.)



<sup>\*</sup>Spamhaus Data Query Service (DQS) + SpamAssassin is a fully configured solution that integrates Spamhaus DQS on top of SpamAssassin. Spamhaus DQS is not a stand-alone solution but rather a DNSBL service that can be added to MTAs and email security solutions such as SpamAssassin. The test set up reflects the real-life performance expected from this combined production deployment, not as individual product elements.

	Newsletters	etters	Malware	are	Phishing	ning	Project Honey Pot	oney Pot	Abusix	ix	MXMailData	ilData	STDev <sup>†</sup>
	False positives	FP rate	False negatives	SC rate	False negatives	SC rate	False negatives	SC rate	False negatives	SC rate	False negatives	SC rate	
Axway	1	%6:0	99	96.65%	11	99.47%	67.2	99.75%	302.2	99.91%	5	%19.66	0.22
Bitdefender	0	%0.0	12	99.38%	6	%95.66	5	%86.66	85	%16.66	298	80.11%	0.08
Check Point	1	0.9%	31	98.40%	26	98.74%	355.8	%99.86	2278	99.30%	0	100.00%	2.5
Cleanmail Domain Gateway	9	5.7%	0	100.00%	15	99.27%	38.8	99.85%	150.2	99.95%	60	95.99%	0.12
FortiMail	0	%0.0	17	99.12%	93	95.49%	54.2	%08.66	288.6	99.91%	10	99.33%	0.15
Libraesva	1	%6:0	0	100.00%	9	99.71%	45.2	99.83%	394.8	%88.66	1	99.93%	0.24
N-able Mail Assure	1	%6:0	1	99.95%	26	98.74%	57	%61.66	292	99.91%	24	98.40%	0.19
NoSpamProxy	1	%6:0	2	%06.66	40	%90.86	247.2	%20.66	507.8	99.84%	0	100.00%	0.28
Rspamd	3	2.8%	375	%69.08	206	90.01%	2003.4	92.48%	3239.2	%00.66	20	%99'86	1.2
Spamhaus Data Query Service (DQS) + SpamAssassin	4	3.8%	38	98.04%	36	98.25%	236.8	99.11%	1281	99.61%	1	99.93%	0.47
Zoho Mail	12	11.3%	30	98.46%	24	98.84%	469.2	98.24%	1620.6	99.50%	20	%99.86	0.53
Abusix Mail Intelligence*	-	0.9%	251	87.08%	25	%62.86	440	98.35%	452.2	%98.66	219	85.38%	0.53

This product is a partial solution and its performance should not be compared with that of other products. None of the queries to the IP blocklist included any information on the attachments; hence its performance on the malware corpus is added purely for information.

Spamhaus Data Query Service (DQS) + SpamAssassin is a fully configured solution that integrates Spamhaus DQS on top of SpamAssassin. Spamhaus DQS is not a standalone solution but rather a DNSBL service that can be added to MTAs and email security solutions such as SpamAssasssin. The test set up reflects the real-life performance expected from this combined production deployment, not as individual product elements.

 $^{\dagger}$  The standard deviation of a product is calculated using the set of its hourly spam catch rates.

		Sp	eed	
	10%	50%	95%	98%
Axway			•	
Bitdefender				•
Check Point			•	•
Cleanmail Domain Gateway				•
FortiMail		•	•	•
Libraesva			•	•
N-able Mail Assure		•	•	•
NoSpamProxy			•	•
Rspamd		•	•	•
Spamhaus Data Query Service (DQS) + SpamAssassin <sup>‡</sup>	•	•	•	•
Zoho Mail	•		•	•

● 0–30 seconds; ● 30 seconds to two minutes; ● two minutes to 10 minutes; ● more than 10 minutes.

(Please refer to the text for full product names and details.)

\*Spamhaus Data Query Service (DQS) + SpamAssassin is a fully configured solution that integrates Spamhaus DQS on top of SpamAssassin. Spamhaus DQS is not a stand-alone solution but rather a DNSBL service that can be added to MTAs and email security solutions such as SpamAssassin. The test set up reflects the real-life performance expected from this combined production deployment, not as individual product elements.

Products ranked by final score	
Bitdefender	99.97
FortiMail	99.90
NoSpamProxy	99.76
N-able Mail Assure	99.72
Libraesva	99.70
Abusix Mail Intelligence*	99.66
Axway	99.56
Spamhaus Data Query Service (DQS) + SpamAssassin <sup>‡</sup>	99.45
Cleanmail Domain Gateway	99.04
Check Point	98.19
Zoho Mail	97.88
Rspamd	94.68

<sup>\*</sup>This product is a partial solution and its performance should not be compared with that of other products.

<sup>\*</sup>Spamhaus Data Query Service (DQS) + SpamAssassin is a fully configured solution that integrates Spamhaus DQS on top of SpamAssassin. Spamhaus DQS is not a stand-alone solution but rather a DNSBL service that can be added to MTAs and email security solutions such as SpamAssasssin. The test set up reflects the real-life performance expected from this combined production deployment, not as individual product elements.

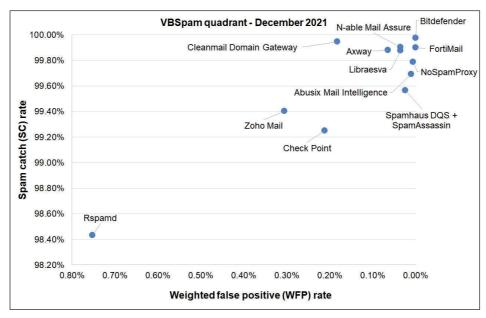
Hosted solutions	Anti-malware	IPv6	DKIM	SPF	DMARC	Multiple MX- records	Multiple locations
Check Point	Threat Emulation		√	$\sqrt{}$			
Cleanmail Domain Gateway	Cleanmail		√	$\sqrt{}$	√	√	
N-able Mail Assure	N-able Mail Assure	$\sqrt{}$	√		√		
NoSpamProxy	Cyren & NoSpamProxy		√	$\sqrt{}$	√		
Zoho Mail	Zoho		V	√	V	V	V

(Please refer to the text for full product names.)

T114		ID-:/	DKIM	SPF	DMARC		In	terface	
Local solutions	Anti-malware	IPv6	DKIM			CLI	GUI	Web GUI	API
Axway	Kaspersky, McAfee	√	√	V				√	
Bitdefender	Bitdefender	√				√		√	√
FortiMail	Fortinet	√	√	V	√	V		√	√
Libraesva	ClamAV; others optional		√	√		√		√	
Rspamd	None					V			
Spamhaus Data Query Service (DQS) + SpamAssassin <sup>‡</sup>	Optional	<b>V</b>	V	√					V

 $(Please\ refer\ to\ the\ text\ for\ full\ product\ names\ and\ details.)$ 

\*Spamhaus Data Query Service (DQS) + SpamAssassin is a fully configured solution that integrates Spamhaus DQS on top of SpamAssassin. Spamhaus DQS is not a stand-alone solution but rather a DNSBL service that can be added to MTAs and email security solutions such as SpamAssassin. The test set up reflects the real-life performance expected from this combined production deployment, not as individual product elements.



(Please refer to the text for full product names and details.)