

Covering the global threat landscape

VBSPAM EMAIL SECURITY COMPARATIVE REVIEW SEPTEMBER 2023

Ionuţ Răileanu & Adrian Luca

In the Q3 2023 VBSpam test – which forms part of *Virus Bulletin*'s continuously running security product test suite – we measured the performance of a number of email security solutions against various streams of wanted, unwanted and malicious emails. One third of the solutions we tested opted to be included in the public test, the rest opting for private testing (all details and results remaining unpublished). The solutions tested publicly were eight full email security solutions, one custom configured solution¹, one open-source solution and one blocklist.

 $^{\rm l}$ Spamhaus DQS is a custom solution built on top of the SpamAssassin open-source anti-spam platform.

This test seemed to run in holiday mode: we saw fewer spam samples than usual, and no major threats or campaigns were detected. The security solutions did a good job at blocking the majority of spam samples. However, in this report we highlight the few cases where the spammers managed to break through the filters.

For some additional background to this report, the table and map below show the geographical distribution (based on sender IP address) of the spam emails seen in the test. (Note: these statistics are relevant only to the spam samples we received during the test period.)

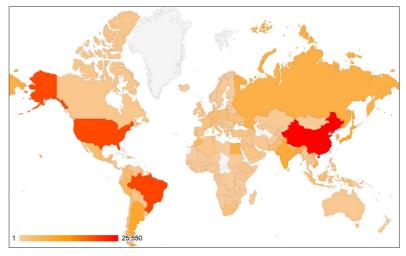
HIGHLIGHTS

Non-English phishing emails

The solutions we tested did a very good job at blocking phishing emails in English. However, when it came to other languages, things were a little different. The majority of

#	Sender's IP country	Percentage of
-	v	spam
1	China	11.10%
2	Brazil	8.63%
3	United States	8.46%
4	Argentina	3.95%
5	Japan	3.87%
6	India	3.54%
7	Egypt	3.14%
8	Russian Federation	2.99%
9	Republic of Korea	2.80%
10	Vietnam	2.49%





Geographical distribution of spam based on sender IP address.



missed phishing samples continue to be in languages other than English.

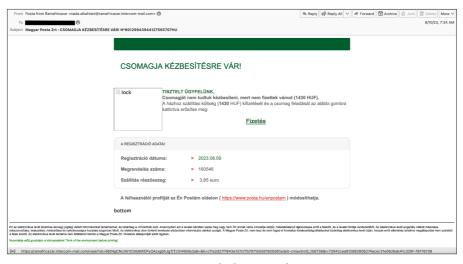
In this test, a sample in Magyar and another one in German were the most commonly missed in the phishing category. Both samples impersonate a postal service email.

The URL from the Magyar sample was not available at the time of our analysis. The URL² from the German sample

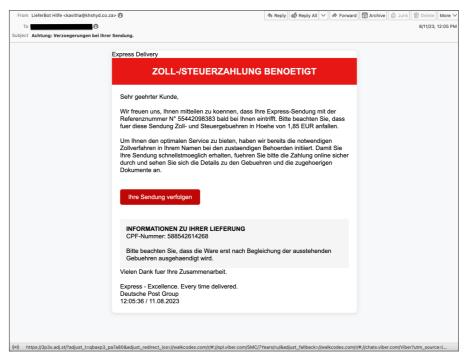
leads to a page where the user is asked to disclose data from their credit card.

Website forms spam

Spambots continue to take advantage of website forms. This is not something new, but it continues to be a challenge for security solutions to block these messages in a timely manner. In the current test, these kinds of samples were the ones that were most likely to bypass the anti-spam filters.

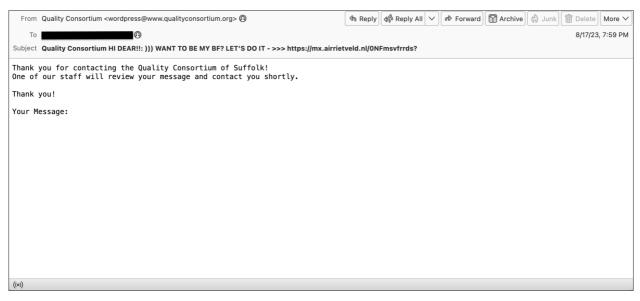


Magyar phishing sample.

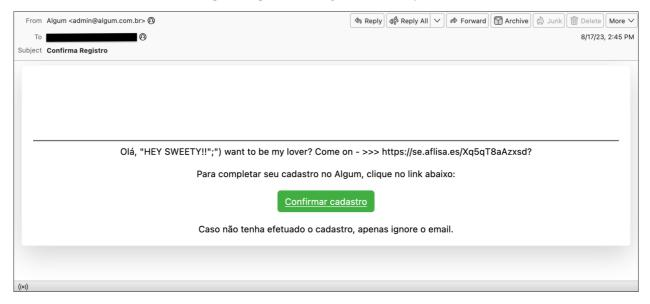


German phishing sample.

² https://app.any.run/tasks/422706d9-87f0-4681-933d-5c80ae26da9f



Spam sample sent via legitimate website form.



Dating spam sent via legitimate website form.

Fortunately, the spam URLs are inactive so, beside the fact that these emails may end up in the user's inbox, they do not present a direct threat, unlike malware and phishing emails.

RESULTS

The majority of the tested solutions managed to achieve high catch rates on spam samples overall, and also on the malware sub-category, with values exceeding 99%. We highlight the performance of *SEPPmail.cloud Filter*, which missed only one phishing sample.

Of the participating full solutions, two achieved a VBSpam award – *Mimecast* and *Zoho Mail* – as did the custom configured solution *Spamhaus DQS*, while six – *Bitdefender GravityZone Premium, FortiMail, N-able Mail Assure, N-Able SpamExperts, Net At Work NoSpamProxy* and *SEPPmail.cloud Filter* – were awarded a VBSpam+ certification.

Bitdefender GravityZone Premium

SC rate: 99.93% FP rate: 0.00% Final score: 99.93

Malware catch rate: 99.48% Phishing catch rate: 99.81% **Project Honey Pot SC rate: 99.99%**

Abusix SC rate: 99.93% MXMailData SC rate: 98.69% Newsletters FP rate: 0.0%

Speed: 10%: •; 50%: •; 95%: •; 98%: •

Another VBSpam+ certification is awarded to *Bitdefender*'s solution, thanks to its balanced performance which included no false positives of any kind and higher than 99% scores in the spam, malware and phishing categories.

Fortinet FortiMail

SC rate: 99.98% **FP rate:** 0.00% Final score: 99.98

Malware catch rate: 99.94% Phishing catch rate: 99.96% **Project Honey Pot SC rate: 99.91%**

Abusix SC rate: 99.99% MXMailData SC rate: 99.81% **Newsletters FP rate: 0.0%**

Speed: 10%: •; 50%: •; 95%: •; 98%: •

With higher than 99% scores in the overall spam category, as well as the malware and phishing sub-categories, and no false positives of any kind, Fortinet continues its impressive performance and earns a VBSpam+ award.

Mimecast

SC rate: 99.82% **FP rate:** 0.09% Final score: 99.39

Malware catch rate: 100.00% Phishing catch rate: 99.83% **Project Honey Pot SC rate: 99.51%**

Abusix SC rate: 99.88% MXMailData SC rate: 100.00% Newsletters FP rate: 0.0%

Speed: 10%: •; 50%: •; 95%: •; 98%: •





SPAM + virusbtn.com

SPAM

virusbtn.com

A VBSpam certification is awarded to *Mimecast* for the Q3 2023 test. While correctly blocking all the malware samples and correctly classifying all the newsletter samples, the product achieved a final score exceeding 99.

N-able Mail Assure

SC rate: 99.81% **FP rate: 0.00%** Final score: 99.77

Malware catch rate: 100.00% Phishing catch rate: 99.60% **Project Honey Pot SC rate: 99.86%**

Abusix SC rate: 99.80% MXMailData SC rate: 100.00% Newsletters FP rate: 1.3%

Speed: 10%: •; 50%: •; 95%: •; 98%:

N-able Mail Assure continued the run of good performance with another VBSpam+ award. In addition to the impressive 100% malware catch rate we highlight the lack of ham false positives and higher than 99% phishing catch rate.

N-able SpamExperts

SC rate: 99.81% FP rate: 0.00% Final score: 99.77

Malware catch rate: 100.00% Phishing catch rate: 99.60% **Project Honey Pot SC rate: 99.86%**

Abusix SC rate: 99.80% MXMailData SC rate: 100.00% Newsletters FP rate: 1.3%

Speed: 10%: •; 50%: •; 95%: •; 98%: •

With almost identical scores to its sister product, *N-able SpamExperts* also earns VBSpam+ certification in this test.

Net At Work NoSpamProxy

SC rate: 99.94% **FP rate: 0.00%** Final score: 99.94

Malware catch rate: 100.00% Phishing catch rate: 99.79% **Project Honey Pot SC rate: 99.96%**

Abusix SC rate: 99.94% MXMailData SC rate: 100.00% Newsletters FP rate: 0.0%

Speed: 10%: •; 50%: •; 95%: •; 98%: •



virusbtn.com

SPAM +

virusbtn.com



It was another balanced performance for *Net At Work*'s email security solution and another VBSpam+ award to add to its record. We highlight the lack of false positives and the higher than 99.90% spam catch rate.

Rspamd

SC rate: 92.74% **FP rate:** 0.48% **Final score:** 90.22

Malware catch rate: 78.83% Phishing catch rate: 91.19%

Project Honey Pot SC rate: 88.86%

Abusix SC rate: 93.71% MXMailData SC rate: 72.01% Newsletters FP rate: 3.9%

Speed: 10%: •; 50%: •; 95%: •; 98%: •

The open-source *Rspamd* found dealing with the malware samples a challenge. However, we continue to see good performances from the solution against phishing emails, in this case blocking more than 90% of the samples.

SEPPmail.cloud Filter

SC rate: 99.99% **FP rate:** 0.00% **Final score:** 99.99

Malware catch rate: 99.94% Phishing catch rate: 99.98% Project Honey Pot SC rate: 99.94%

Abusix SC rate: 100.00% MXMailData SC rate: 99.81% Newsletters FP rate: 0.0%

Speed: 10%: •; 50%: •; 95%: •; 98%: •

The Switzerland-based *SEPPmail.cloud Filter* managed its best performance in the VBSpam test so far, since joining the test in 2022. With no false positives of any kind and a 99.99% spam catch rate, *SEPPmail.cloud Filter* is awarded VBSpam+ certification.

Spamhaus Data Query Service + SpamAssassin

SC rate: 98.18% FP rate: 0.00% Final score: 98.18

Malware catch rate: 97.67% Phishing catch rate: 99.39%



SPAM +

virusbtn.com

Project Honey Pot SC rate: 99.96%

Abusix SC rate: 97.83%

MXMailData SC rate: 95.90%

Newsletters FP rate: 0.0%

Speed: 10%: •; 50%: •; 95%: •; 98%: •

Spamhaus SpamAssassin Data Query Service (DQS) is a custom configured solution that integrates the Spamhaus DQS DNSBL service and the free open-source solution SpamAssassin. In this test no ham or newsletter samples were blocked by this combined solution. With a final score of 98.18 the solution earns a VBSpam certification.

Zoho Mail

SC rate: 99.13% **FP** rate: 0.00% **Final score:** 99.08

Malware catch rate: 100.00% Phishing catch rate: 98.76% Project Honey Pot SC rate: 97.93%

Abusix SC rate: 99.37%

MXMailData SC rate: 100.00%

Newsletters FP rate: 1.3%

Speed: 10%: •; 50%: •; 95%: •; 98%: •

No malware sample managed to evade *Zoho*'s filters in this test, and by correctly classifying all the ham samples and achieving a higher than 99 final score, a VBSpam certification is awarded to *Zoho Mail*.

Abusix Mail Intelligence

SC rate: 98.06% FP rate: 0.00% Final score: 98.06

Malware catch rate: 82.39% Phishing catch rate: 98.80% Project Honey Pot SC rate: 92.24%

Abusix SC rate: 99.52% MXMailData SC rate: 66.60% Newsletters FP rate: 0.0%

Abusix Mail Intelligence is a set of blocklists that is tested as a partial solution because it has access only to parts of the emails (IP addresses, domains, URLs), which are queried to their DNS zones. With this setup, the solution's 99.52% spam catch rate and no ham false positives are impressive, and Abusix Mail Intelligence continues its commendable performance.





APPENDIX: SET-UP, METHODOLOGY AND EMAIL CORPORA

The full VBSpam test methodology can be found at https://www.virusbulletin.com/testing/vbspam/vbspammethodology/vbspam-methodology-ver20.

The test ran for 16 days, from 12am on 5 August to 12am on 21 August 2023 (GMT).

The test corpus consisted of 84,106 emails. 81,738 of these were spam, 13,938 of which were provided by *Project Honey Pot*, 67,264 were provided by *Abusix*, with the remaining 536 spam emails provided by *MXMailData*. There were 2,291 legitimate emails ('ham') and 77 newsletters, a category that includes various kinds of commercial and non-commercial opt-in mailings.

23 emails in the spam corpus were considered 'unwanted' (see the June 2018 report³) and were included with a weight of 0.2; this explains the non-integer numbers in some of the tables.

Moreover, 1,545 emails from the spam corpus were found to contain a malicious attachment while 5,255 contained a link to a phishing or malware site; though we report separate performance metrics on these corpora, it should be noted that these emails were also counted as part of the spam corpus.

Emails were sent to the products in real time and in parallel. Though products received the email from a fixed IP address, all products had been set up to read the original sender's IP address as well as the EHLO/HELO domain sent during the SMTP transaction, either from the email headers or through an optional XCLIENT SMTP command⁴.

For those products running in our lab, we all ran them as virtual machines on a *VMware ESXi* cluster. As different products have different hardware requirements – not to mention those running on their own hardware, or those running in the cloud – there is little point comparing the memory, processing power or hardware the products were provided with; we followed the developers' requirements and note that the amount of email we receive is representative of that received by a small organization.

Although we stress that different customers have different needs and priorities, and thus different preferences when it comes to the ideal ratio of false positive to false negatives, we created a one-dimensional 'final score' to compare products. This is defined as the spam catch (SC) rate minus five times the weighted false positive (WFP) rate. The WFP rate is defined as the false positive rate of the ham

and newsletter corpora taken together, with emails from the latter corpus having a weight of 0.2:

WFP rate = (#false positives + 0.2 * min(#newsletter) false positives , 0.2 * #newsletters)) / (#ham + <math>0.2 * #newsletters)

while in the spam catch rate (SC), emails considered 'unwanted' (see above) are included with a weight of 0.2. The final score is then defined as:

Final score =
$$SC - (5 \times WFP)$$

In addition, for each product, we measure how long it takes to deliver emails from the ham corpus (excluding false positives) and, after ordering these emails by this time, we colour-code the emails at the 10th, 50th, 95th and 98th percentiles:

- (green) = up to 30 seconds
- (yellow) = 30 seconds to two minutes
- (orange) = two to ten minutes
- (red) = more than ten minutes

Products earn VBSpam certification if the value of the final score is at least 98 and the 'delivery speed colours' at 10 and 50 per cent are green or yellow and that at 95 per cent is green, yellow or orange.

Meanwhile, products that combine a spam catch rate of 99.5% or higher with a lack of false positives, no more than 2.5% false positives among the newsletters and 'delivery speed colours' of green at 10 and 50 per cent and green or yellow at 95 and 98 per cent earn a VBSpam+ award.

Head of Testing: Peter Karsai

Security Test Engineers: Adrian Luca, Csaba Mészáros, Ionuţ Răileanu

Operations Manager: Bálint Tanos

Sales Executive: Allison Sketchley Editorial Assistant: Helen Martin

© 2023 Virus Bulletin Ltd, Manor House - Office 6, Howbery Business Park, Wallingford OX10 8BA, UK

Tel: +44 20 3920 6348 Email: editorial@virusbulletin.com Web: https://www.virusbulletin.com/



³ https://www.virusbulletin.com/virusbulletin/2018/06/vbspam-comparative-review.

 $^{^4} http://www.postfix.org/XCLIENT_README.html$

	True negatives	False positives	FP rate	False negatives	True positives	SC rate	Final score	VBSpam
Bitdefender GravityZone Premium	2291	0	0.00%	58	81661.6	99.93%	99.93	SPAM + Verified
Fortinet FortiMail	2291	0	0.00%	18	81701.6	99.98%	99.98	SPAM + Verified
Mimecast	2289	2	0.09%	148	81571.6	99.82%	99.39	SPAM Verified
N-able Mail Assure	2291	0	0.00%	154	81565.6	99.81%	99.77	SPAM + Verified
N-able SpamExperts	2291	0	0.00%	154	81565.6	99.81%	99.77	SPAM + Verified
Net At Work NoSpamProxy	2291	0	0.00%	49.2	81670.4	99.94%	99.94	SPAM + Verified
Rspamd	2280	11	0.48%	5933.4	75786.2	92.74%	90.22	
SEPPmail.cloud Filter	2291	0	0.00%	11	81708.6	99.99%	99.99	SPAM + Verified
Spamhaus DQS + SpamAssassin‡	2291	0	0.00%	1487.2	80232.4	98.18%	98.18	SPAM Verified
Zoho Mail	2291	0	0.00%	712.8	81006.8	99.13%	99.08	SPAM Verified
Abusix Mail Intelligence*	2291	0	0.00%	1583.8	80135.8	98.06%	98.06	N/A

[‡]Spamhaus Data Query Service (DQS) + SpamAssassin is a fully configured solution that integrates Spamhaus DQS on top of SpamAssassin. Spamhaus DQS is not a stand-alone solution but rather a DNSBL service that can be added to MTAs and email security solutions such as SpamAssasssin. The test set up reflects the real-life performance expected from this combined production deployment, not as individual product elements.

^{*}This product is a partial solution and its performance should not be compared with that of other products.



	Newsletters	tters	Maly	lware	Phishing	ing	Project Honey Pot	oney Pot	Abusix	six	MXMailData	ilData	STDev [≠]
	False positives	FP rate	False negatives	SC rate	False negatives	SC rate	False negatives	SC rate	False negatives	SC rate	False negatives	SC rate	
Bitdefender GravityZone Premium	0	0.0%	∞	99.48%	10	99.81%	-	%66.66	50	99.93%	7	%69:86	0.34
Fortinet FortiMail	0	0.0%	1	99.94%	2	%96.66	12	99.91%	S	%66.66		99.81%	0.22
Mimecast	0	0.0%	0	100.00%	6	99.83%	89	99.51%	80	%88.66	0	100.00%	0.99
N-able Mail Assure	-	1.3%	0	100.00%	21	%09.66	20	%98.66	134	%08.66	0	100.00%	0.52
N-able SpamExperts	1	1.3%	0	100.00%	21	%09.66	20	%98.66	134	%08.66	0	100.00%	0.52
Net At Work NoSpamProxy	0	0.0%	0	100.00%	11	%6Ľ66	9	%96.66	43.2	99.94%	0	100.00%	0.22
Rspamd	3	3.9%	327	78.83%	463	91.19%	1551.2	88.86%	4232.2	93.71%	150	72.01%	6.04
SEPPmail.cloud Filter	0	0.0%	1	99.94%	1	%86.66	8	99.94%	2	%26.66	1	99.81%	0.18
Spamhaus DQS + SpamAssassin‡	0	0.0%	36	%19.76	32	99.39%	6.2	%96.66	1459	97.83%	22	%06:56	2.75
Zoho Mail	1	1.3%	0	100.00%	99	%92.86	288.8	97.93%	424	99.37%	0	100.00%	1.34
Abusix Mail Intelligence*	0	0.0%	272	82.39%	63	%08.86	1080.8	92.24%	324	99.52%	179	%09.99	2.74

 † The standard deviation of a product is calculated using the set of its hourly spam catch rates.

^{*}Spamhaus Data Query Service (DQS) + SpamAssassin is a fully configured solution that integrates Spamhaus DQS on top of SpamAssassin. Spamhaus DQS is not a stand-alone solution but rather a DNSBL service that can be added to MTAs and email security solutions such as SpamAssasssin. The test set up reflects the real-life performance expected from this combined production deployment, not as individual product elements.

This product is a partial solution and its performance should not be compared with that of other products. None of the queries to the IP blocklist included any information on the attachments; hence its performance on the malware corpus is added purely for information.

		Sp	eed	
	10%	50%	95%	98%
Bitdefender GravityZone Premium		•	•	•
Fortinet FortiMail	•		•	•
Mimecast		•	•	•
N-able Mail Assure	•	•	•	•
N-able SpamExperts	•	•	•	•
Net At Work NoSpamProxy	•	•	•	•
Rspamd	•	•	•	•
SEPPmail.cloud Filter	•	•	•	•
Spamhaus DQS + SpamAssassin‡	•	•	•	•
Zoho Mail	•		•	•

^{● 0–30} seconds; ● 30 seconds to two minutes; ● two minutes to 10 minutes; ● more than 10 minutes.

^{*}Spamhaus Data Query Service (DQS) + SpamAssassin is a fully configured solution that integrates Spamhaus DQS on top of SpamAssassin. Spamhaus DQS is not a stand-alone solution but rather a DNSBL service that can be added to MTAs and email security solutions such as SpamAssasssin. The test set up reflects the real-life performance expected from this combined production deployment, not as individual product elements.

Products ranked by final score	
SEPPmail.cloud Filter	99.99
Fortinet FortiMail	99.98
Net At Work NoSpamProxy	99.94
Bitdefender GravityZone Premium	99.93
N-able Mail Assure	99.77
N-able SpamExperts	99.77
Mimecast	99.39
Zoho Mail	99.08
Spamhaus DQS + SpamAssassin [‡]	98.18
Rspamd	90.22

[‡]Spamhaus Data Query Service (DQS) + SpamAssassin is a fully configured solution that integrates Spamhaus DQS on top of SpamAssassin. Spamhaus DQS is not a stand-alone solution but rather a DNSBL service that can be added to MTAs and email security solutions such as SpamAssasssin. The test set up reflects the real-life performance expected from this combined production deployment, not as individual product elements.

Hosted solutions	Anti-malware	IPv6	DKIM	SPF	DMARC	Multiple MX- records	Multiple locations
Mimecast	Mimecast		√	√	√	$\sqrt{}$	$\sqrt{}$
N-able Mail Assure	N-able Mail Assure	√	√	√	√		
N-able SpamExperts	SpamExperts	√	√	√	√		
Net At Work NoSpamProxy	32Guards & NoSpamProxy		√	√	√	√	√
SEPPmail.cloud Filter	SEPPmail	√	√	√	√	√	√
Zoho Mail	Zoho		√	√	√	√	√

Local solutions	Anti-malware	IPv6	DKIM	SPF	DMARC		In	terface	
Local solutions	Anu-maiware	IPVO	DKIM	SPF	DMARC	CLI	GUI	Web GUI	API
Bitdefender GravityZone Premium	Bitdefender	√						$\sqrt{}$	√
Fortinet FortiMail	Fortinet	√	√	√	√	√		√	√
Rspamd	None					√			
Spamhaus DQS + SpamAssassin‡	Optional	√	√	√					√

^{*}Spamhaus Data Query Service (DQS) + SpamAssassin is a fully configured solution that integrates Spamhaus DQS on top of SpamAssassin. Spamhaus DQS is not a stand-alone solution but rather a DNSBL service that can be added to MTAs and email security solutions such as SpamAssasssin.

